

CAN OUTPUT CONTACTLESS ROTARY POSITION SENSORS

INNOVATION IN MOTION

The SRH520CN contactless rotary sensor is a development of the Penny + Giles SRH501/2P model, with additional integrated electronics to provide a CAN bus interface according to ISO/DIS 11898.

Model SRH520CN is designed to meet the harsh operating requirements in heavy duty industrial position sensing applications, including construction, agricultural, military and utility vehicles, as well as a variety of uses in steelworks, marine equipment and power generating plants.

The SRH520CN rotary sensor operates from a 9-30Vdc unregulated supply and has a choice of two configuration modes - J1939 or CANopen.



The J1939 option is factory set, with the following parameters: Direction • Baud Rate • Node ID • Frame rate selected from the order code on page 6.

CANopen option

The CANopen option is partially customer configurable (frame rate and output direction), with a protocol according to CIA standard DS 301, and supports the Device Profile for Encoders - DS 406.

Baud rate and Node ID are factory set and should be selected from the order code on page 6.

The SRH520CN incorporates a 14bit non-contact Hall effect sensor with microprocessor control - offering 0.022° resolution.

Features

- Contactless Hall effect technology
 - Integrated CAN interface
- J1939 or CANopen output CAN 2.0B
 - 14 bit resolution (0.022°/LSB)
- · Rugged housing in marine grade aluminium
- Superior shaft strength with duplex bearings
 - Shaft sealing to IP68 & IP69K; connector sealing to IP67
 - M12 connector for easy installation
 - · Rapid despatch of any option

Benefits

- Long life and impervious to dither vibration
- Avoids cost intensive separate I/O modules
- Maximum baud rate of 1Mbit/sec
- · Maximum sensitivity in all applications
- Suitable for extreme environments
- Optimum performance under vibration and shock
- Operation in hostile environments including pressure washing
- Industry standard connectivity
- Eliminates customer inventory



EMC Directive 2004/108/EEC

The products detailed in this document have been tested to the requirements of EN 61000-4-3 (Immunity).



Penny+Giles are accredited to BS EN ISO9001:2008 Quality is at the heart of all our systems ensuring the reliability of our products from initial design to final









SRH520CN CAN OUTPUT CONTACTLESS ROTARY POSITION SENSORS

Innovative, rugged design - superior protection

The SRH520CN contactless rotary sensor with CAN output has been designed to meet the harsh operating environments in heavy duty industrial position sensing applications. Based on non-contact Hall effect sensor technology it can operate in high dither vibration conditions with no deterioration of the sensing element during its lifetime. It is also highly resistant to shock which makes it ideal for many position monitoring applications on off-highway vehicles.

The sensor's housing is sealed to meet an IP68 and IP69K protection level on the operating shaft, with IP67 protection for the electrical connections when mated and locked.



Choice of mounting

The SRH520CN contactless rotary sensor can be mounted by three M6 (1/4in) clearance holes through the 87.5mm diameter mounting flange, or alternatively by three M6x1 threaded attachment holes in the front face. The sensor has a 12mm diameter stainless steel shaft with a machined flat on the surface, allowing it to be secured by a locking screw. An optional lever kit can be used to connect the sensor shaft to a moving surface via a selection of M8x1.25 threaded holes in the lever.

CANbus (CAN 2.0B)

Historically, position sensors have been connected indirectly to CAN networks via analog input/output (I/O) modules. More recently however, an increasing number of position sensors with integrated CAN interfaces have been developed which, like the Penny+Giles SRH520CN, avoid cost intensive I/O or gateway modules.

Operating from 9-30Vdc supply the SRH520CN is a development of our existing SRH501/2P models and integrates additional electronics to provide either CAN SAE J1939 or CANopen options. Both versions feature a 14 bit non-contact Hall effect sensor system offering 0.022° resolution.

[The device profile documents and EDS file can be downloaded from the SRH520CN product page on our website].



World leading availability

The SRH520CN has been 'designed for manufacture' enabling assembly in state-of-the-art manufacturing cells. This means that we can supply any of the configurations possible from the options offered, in a matter of days from ordering. This allows OEMs to reduce or eliminate their inventory and call on Penny + Giles to supply 'on demand'.

Performance assured

Penny+Giles' product development process includes exhaustive qualification testing to ensure that performance specifications published in our product brochures and technical data sheets are backed by real-life test evidence. This is our assurance to you that our designs have been tested at these parameters.

SRH 520 CN CAN OUTPUT rugged contactless rotary sensors

PERFORMANCE

ELECTRICAL

Measurement range ° 360

Supply voltage Vdc 9 to 30 unregulated

Over voltage protection Vdc Up to 40

Maximum supply current mA <80

Reverse polarity protection Yes

Short circuit protection Yes

Power-on settlement time S <1

Resolution 14bit (0.022°/LSB)

Non-linearity* % $<\pm0.2$ Temperature coefficient ppm/°C $<\pm25$

Output - Order code SRH520CN/J

Communication profile CAN SAE J1939

Device profile

DirectionFactory setOutput noise±1 Bit

Input/output delayMaximum = selected frame rate,

which is factory set

MECHANICAL

Mechanical angle ° 360, continuous

Operating torque - max g-cm 1000 Shaft velocity maximum °/sec 3600

Weight g 265 (without cable)

Mounting Use 3 x M6x1 threaded holes in front face or 3 x M6 (or 1/4 UNC) clearance holes through

the flange – See dimensions for details

Phasing When the shaft flat is facing towards the M12 connector, sensor output is at mid electrical angle $(\pm 5^{\circ})$

ENVIRONMENTAL

Protection classIP68 and IP69K for shaft seal side (and rear cap seal)

IP67 with mating connector and cable assembly attached and fully engaged

Life 20 million operations (10 x 10^6 cycles) of $\pm 75^\circ$

Sensing element life is essentially infinite (contactless), and the SRH520CN life figures refer to the

SRH520CN/C

CANopen CIA DS 301

Customer configurable

which can be customer set

Maximum = selected frame rate,

CIA DS 406

 ± 1 Bit

operating shaft seal. Mechanical loads (axial and radial) on the shaft should also be a considered.

Dither life Contactless - no degradation due to shaft dither

Shaft side load 2kg mounted on sensor shaft - tested 3 million cycles

Operational temperature[†] °C -40 to +85 (9 to 27V supply)

-40 to +80 (30V supply) Derate upper temperature limit by 1.7°C for every 1V increase in

supply from 27Vdc

Storage temperature °C -55 to +125

Vibration BS EN 60068-2-64:1995 Sec 8.4 (31.4gn rms) 20 to 2000Hz Random

Shock 3m drop onto concrete and 2500g – all axes

EMC Immunity level BS EN 61000-4-3:1999, to 100V/m, 80MHz to 1GHz and 1.4GHz to 2.7GHz (2004/108/EC)

Salt sprayBS EN 60068-2-52: 1996, Test Kb Severity 2 (48Hrs) **Humidity**BS EN 60068-2-30: 2005, Severity Db (55°C, 93%RH)

If the maximum operating temperature is exceeded, the voltage regulator will shut down to protect the device from overheating

^{*}Non-linearity is measured on a computerised calibration system

[†] See Maximum Operating Temperature – Derating graph on page 6

OPTIONS

SRH520CN/J

Output mode
Output direction
Baud rate
Node ID
Frame rate

SRH520CN/C

Output mode
Baud rate (factory set)
Node ID (factory set)
Output direction
Frame rate

SRH520CN/J and SRH520CN/C

Operating levers

Mating connectors

ELECTRICAL CONNECTIONS

Series M12 screw locking receptacle fitted to sensor body. Mating cabled sockets to be ordered separately.


FACTORY SET

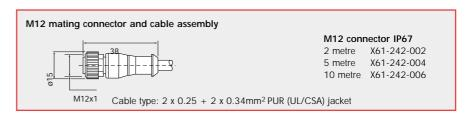
Mode J – CAN SAE J1939 Both clockwise, both anticlockwise or CH1 CW, CH2 ACW 50, 125, 250, 500 kbit/s or 1 Mbit/s Hexadecimal value between 01 and 7F 25, 50 or 100mS

PARTIALLY CONFIGURABLE VIA CANopen INTERFACE

Mode C – CANopen CiA DS 301/ DS406 (Class 1) 50, 125, 250, 500 kbit/s or 1 Mbit/s
Hexadecimal value between 01 and 7F
Can be customer configured
Can be customer configured

Operating levers 155 or 230mm long can be ordered separately. See details on page 7 Mating M12 straight connector and cable assembly must be ordered separately. See details on page 6 and below.





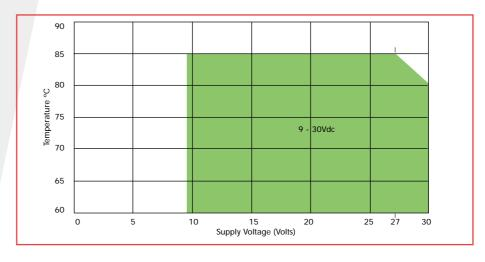
Recommended connector mating torque - 0.6Nm

When connecting the sensor, care should be taken with the correct connections.

The sensor is provided with indefinite reverse polarity protection and short circuit protection between output to GND, but if the outputs are connected to the supply this will result in device failure.

SRH520CN

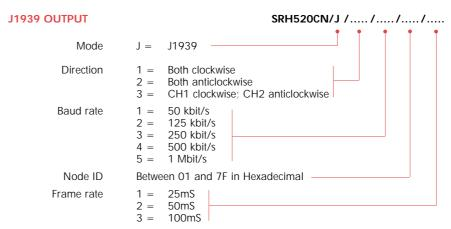
MAXIMUM OPERATING TEMPERATURE DERATING CURVE



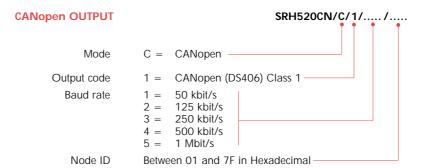
AVAILABILITY

ORDERING CODES

All standard configurations can be supplied rapidly from the factory – check with your local supplier for more details



The above options are factory set before despatch



Baud rate and Node ID are initially set at the factory before despatch.

Communication functionality and objects used in the CANopen encoder profile are described in the EDS file which can be downloaded from the SRH520CN product page at www.pennyandgiles.com

Some of these objects are customer configurable via the CANopen interface.

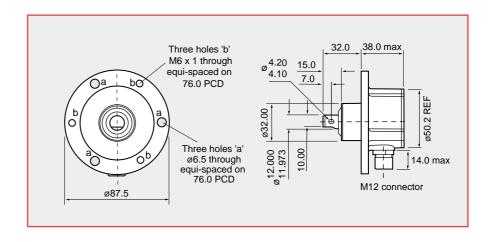
Accessories (ordered separately)

Drive lever kit, including pin Mating connector/cable assembly SA202195/MK1 or 2 – see page 7

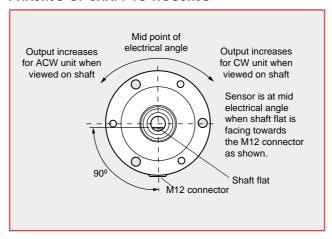
2 metre length X61-242-002 see details on page 5 5 metre length X61-242-004 10 metre length X61-242-006

DIMENSIONS

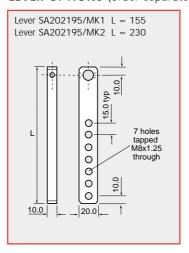
Note: drawings not to scale



PHASING OF SHAFT TO HOUSING



LEVER OPTIONS (order separately)





www.pennyandgiles.com

Penny & Giles

Position sensors, joysticks and solenoids for commercial and industrial applications.

15 Airfield Road Christchurch Dorset BH23 3TG United Kingdom +44 (0) 1202 409499 +44 (0) 1202 409475 Fax sales@pennyandgiles.com

665 North Baldwin Park Boulevard City of Industry, CA 91746 USA +1 626 480 2150 +1 626 369 6318 Fax us.sales@pennyandgiles.com

Straussenlettenstr. 7b 85053 Ingolstadt, Germany +49 (0) 841 885567-0 +49 (0) 841 885567-67 Fax info@penny-giles.de

No. 116, Sumu Road, Suzhou Industrial Park, Jiangsu, 215021 China +86 512 6287 3380 +86 512 6287 3390 Fax sales@pennyandgiles.com.cn

The information contained in this brochure on product applications should be used by customers for guidance only. Penny+Giles Controls Ltd makes no warranty or representation in respect of product fitness or suitability for any particular design application, environment, or otherwise, except as may subsequently be agreed in a contract for the sale and purchase of products. Customer's should therefore satisfy themselves of the actual performance requirements and subsequently the products suitability for any particular design application and the environment in which the product is to be used.

Continual research and development may require change to products and specification without prior notification. All trademarks acknowledged.

© Penny+Giles Controls Ltd 2013

36 Nine Mile Point Industrial Estate Cwmfelinfach Gwent NP11 7HZ United Kingdom +44 (0) 1495 202000 +44 (0) 1495 202006 Fax sales@pennyandgiles.com

