Pressure Sensor - EPT7100 Variohm



Up to 10 Bar pressure range

- High strength, rugged stainless steel design
- Competitively priced

The EPT7100 is a high quality all stainless steel pressure transducer, intended for use in the measurement of gases and liquids compatible with stainless steel.

The EPT7100 is suitable for automotive, industrial hydraulics, refrigeration, off-road, construction and agricultural applications.

With additional EMI / RFI protection, low static and thermal errors and high resistance to shock and vibration as standard, the EPT7100 assures trouble free operation at temperatures up to 125°C.

The EPT7100 piezo resistive sensing element coupled with the latest ASIC circuitry, assures excellent accuracy, choice of high level outputs and long stability, protected within a rugged, stainless steel housing.

The EPT7100 high strength stainless steel construction contains no silicone oil and no internal O- rings. Measurements are available in gauge and absolute pressure, with ranges up to 10 bar and are backed by a one-year warranty.

- Hermetic Pressure Ports
- Integral Electrical Connector
- Survives High Vibration
- ±0.25% Accuracy

- On and Off Highway Engines and Vehicles
- **HVAC Refrigeration Controls**
- Compressors
- Hydraulics
- **Energy and Water Management**

Standard Ranges

Range (Bar)	Gauge	Absolute	Sealed Gauge
0 to 1	*		
0 to 2	*	*	*
0 to 3.5	*	*	*
0 to 7	*	*	*
0 to 10	*	*	*

Performance Specifications

Ambient Temperature: 25°C (unless otherwise specified)

Performance		
Accuracy @ RT	% of the range (gauge and vacuum sensors) BFSL +/-0.25	(combined linearity, hysteresis & repeatability)

Total Error Band	+/-1.0 % Span1	
Stability/year	% of the range +/- 0.25	
Response time	(1090%) t(ms)1	
Overrange pressure	up to 3x rated pressure	
Burst pressure	up to 4x rated pressure	
Pressure cycles	> 10 million	
Note 1: TEB includes all accuracy errors, thermal errors, span and zero tolerances over the		

Environment	
Temperature [°C]:	
Measuring medium Ambience	-40125 -40125
Storage Compensated range	-40125 -2085
Humidity (@40°C)	93 %RH
Shock	Half-Sine, Peak: 50g, 11ms MIL-STD-202, Method 213B, Condition A
Vibration	20g, 10 ~ 2000Hz MIL-STD-810C, Method 514.2, Curve L
Sealing	IP67 (IEC60529)

0.54.5 V → 5V
10 kΩ
< 100 Ω
100 ΜΩ
< 10 mA
10 mV
Yes
316 stainless steel
see select table
see select table
ca. 40 g





Eurosensor

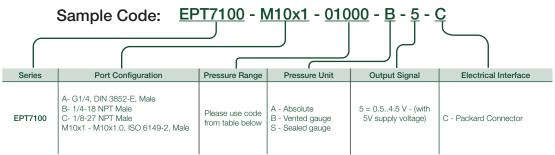
Pressure Sensor - EPT7100 Variohm



Eurosensor

Ordering information

(Please use the characters in the chart below to construct your product code)



Pressure Range					
Bar	1	2	3.5	7	10
Order Code	00100*	00200	00350	00700	01000

^{*}Gauge only

Custom options available on request.

Minimum order quantity: 20 pieces (except stock models)

EPT7100-M10x1-00350-A-5-C Stock model:

The EPT7100 series is backed by a 1 Year Warranty. The purchaser is responsible for compatibility of the media, functional adequacy and correct installation of the transmitter.

Pressure Ports

Pressure Port Options	Dim A (see drawing)	Tightening Torque (Nm)	
A = G1/4, DIN 3852-E, Male	12.0	30~35	
B = 1/4-18 NPT Male	14.2	2~3 T.F.F.T.	
C = 1/8-27 NPT Male	9.7	2~3 T.F.F.T.	
M10x1 = M10 x 1.0, ISO 6149-2, Male	9.5	15~16	

Notes: Installation

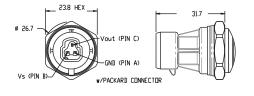
*T.F.F.T. Turns From Finger Tight
Transducers can be installed by either spanner or deep socket. Torque values provided are for reference: actual torque depends upon mating port material, surface finish, lubrication and sealing mechanism. Transducers calibration and/or zero may shift if part is over-torqued during installation. Check for a zero shift after installing.

Notes: Connector

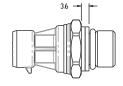
Do not apply torque to the connector housing of transducer.

To ensure proper environmental sealing and electrical connection when using a mating connector, follow the manufacturer's installation

Dimensions mm









Applied standards

RoHS: RoHS 2 (Directive 2011/65/EU)

EMC Performance Criteria: Output Change < ±1.5% FSO

IEC61000-4-2 ESD: 8kV Contact / 15kV Air; Discharge Rate > 10s

IEC61000-4-3 EM Field: 100V/m, 1kHz 80% Modulation, 80 ~ 1000MHz

IEC61000-4-4 Electrical Fast Transient: Level 2, 1KV each line, Capacitance coupling

IEC61000-4-5 Surge: Level 2, 42Ω Impedance, Figure 11 (L-L 500V, L-E 1KV)

IEC61000-4-6 Conducted RF: Level 2, 3V/130dB, 150KHz ~ 80MHz, 2s Dwell, Clamp Injection

IEC61000-4-9 Pulse Magnetic Field: Level 3, 100A/m, 10 Second pulse interval

IEC55022 Emission: Class B, 30dB @ 30-230MHz, 37dB @ 230-1000MHz

